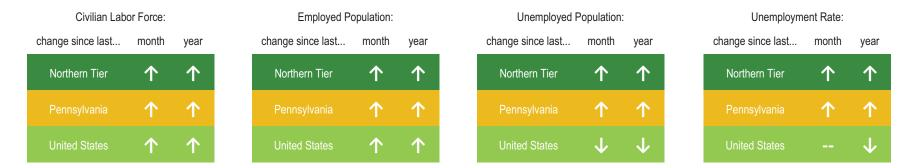
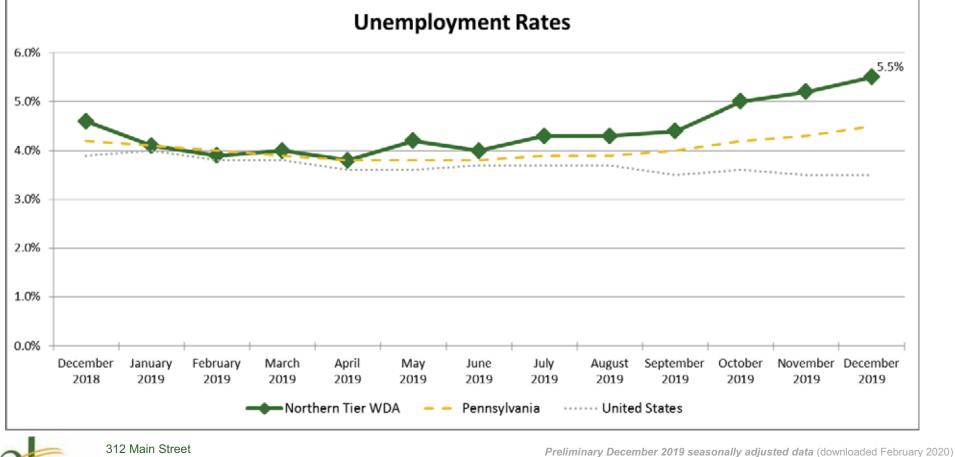
# Northern Tier Labor Market Status Report -- December 2019





northern tier Towanda, PA 18848

570.265.1515 (P)

570.265.7585 (F) development www.northerntier.org

regional

planning &

commission

Provided by the Center for Workforce Information and Analysis (CWIA), Pennsylvania Department of Labor and Industry. CWIA is not liable for the content as presented nor does CWIA necessarily endorse the statements made herein.

# December 2019

## **Civilian Labor Force**

29,600

2,900

**Bradford County** 

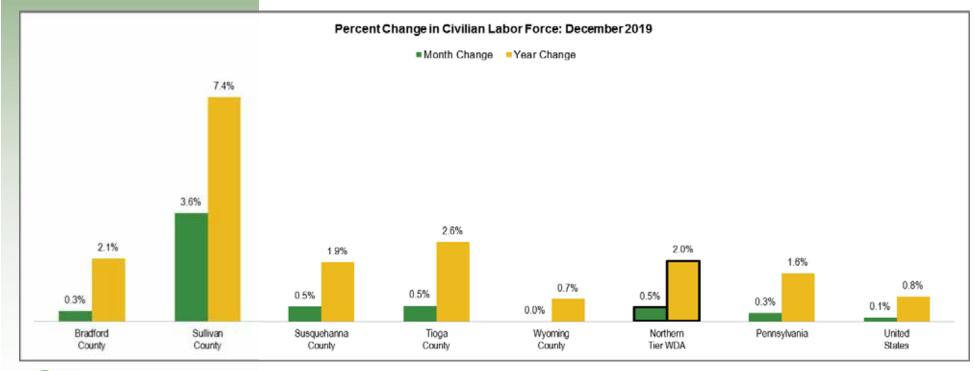
Sullivan County

Tioga County

Wyoming County

Susquehanna County

		Change Since	
	December 2019	November 2019	December 2018
Northern Tier	87,000	400	1,700
Pennsylvania	6,552,000	18,000	102,000
United States	164,556,000	209,000	1,316,000



312 Main Street Towanda, PA 18848 570.265.1515 (P) 570.265.7585 (F) www.northerntier.org

Preliminary December 2019 seasonally adjusted data (downloaded February 2020) Provided by the Center for Workforce Information and Analysis (CWIA), Pennsylvania Department of Labor and Industry. CWIA is not liable for the content as presented nor does CWIA necessarily endorse the statements made herein.

# **Employed Population**

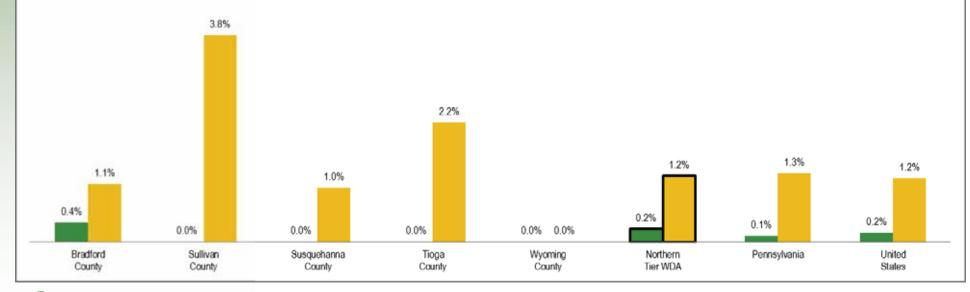
Bradford County	28,100	
Sullivan County	2,700	
Susquehanna County	20,000	
Tioga County	18,400	
Wyoming County	13,200	

The employed population includes individuals who are working. The graph below highlights changes in employment as a percentage of the area's total employment.

		Change Since	
	December 2019	November 2019	December 2018
Northern Tier	82,300	200	1,000
Pennsylvania	6,259,000	7,000	79,000
United States	158,803,000	267,000	1,858,000

#### Percent Change in Employed Population: December 2019

Month Change Year Change



312 Main Street northern tier Towanda, PA 18848 regional 570.265.1515 (P) planning & 570.265.7585 (F) development www.northerntier.org

commission

Preliminary December 2019 seasonally adjusted data (downloaded February 2020) Provided by the Center for Workforce Information and Analysis (CWIA), Pennsylvania Department of Labor and Industry. CWIA is not liable for the content as presented nor does CWIA necessarily endorse the statements made herein.

## **Unemployed Population**

1,500

1.200

**Bradford County** 

Sullivan County

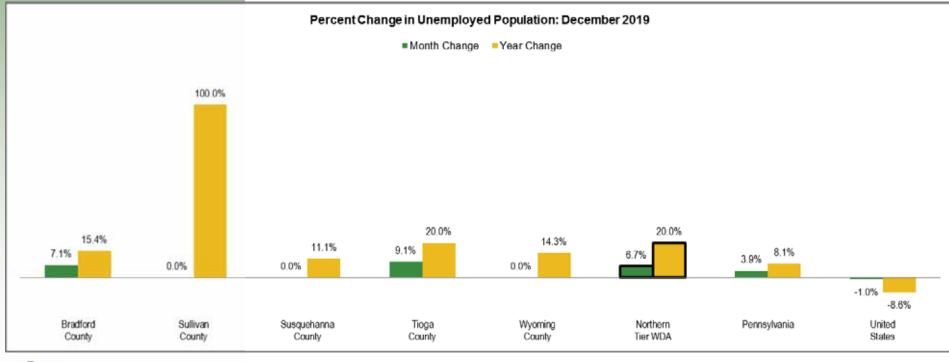
**Tioga County** 

Wyoming County

Susquehanna County

The unemployed population is made up of individuals who are not
working, but are waiting for a layoff to end or are actively seeking
work. The graph below highlights changes in unemployment as a
percentage of the area's total unemployment.

		Change Since	
	December 2019	November 2019	December 2018
Northern Tier	4,800	300	800
Pennsylvania	293,000	11,000	22,000
United States	5,753,000	-58,000	-541,000



312 Main Street northern tier Towanda, PA 18848 regional 570.265.1515 (P) planning & 570.265.7585 (F) development www.northerntier.org

commission

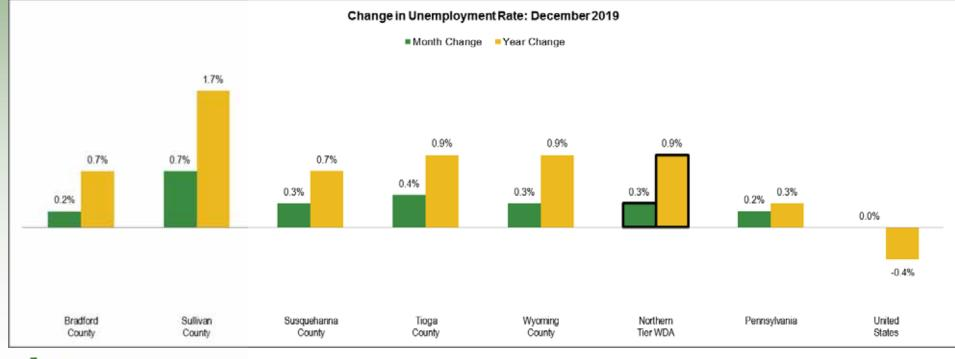
Preliminary December 2019 seasonally adjusted data (downloaded February 2020)

Provided by the Center for Workforce Information and Analysis (CWIA), Pennsylvania Department of Labor and Industry. CWIA is not liable for the content as presented nor does CWIA necessarily endorse the statements made herein.

### **Unemployment Rates**

	December 2019	November 2019	December 2018
Bradford County	5.1%	4.9%	4.4%
Sullivan County	6.8%	6.1%	5.1%
Susquehanna County	4.9%	4.6%	4.2%
Tioga County	6.2%	5.8%	5.3%
Wyoming County	5.7%	5.4%	4.8%
Northern Tier	5.5%	5.2%	4.6%
Pennsylvania	4.5%	4.3%	4.2%
United States	3.5%	3.5%	3.9%

The unemployment rate represents the proportion of individuals in the civilian labor force who are not working, but are waiting for a layoff to end or are actively seeking work. The graph below highlights changes in unemployment rates.





commission

Preliminary December 2019 seasonally adjusted data (downloaded February 2020)

Provided by the Center for Workforce Information and Analysis (CWIA), Pennsylvania Department of Labor and Industry. CWIA is not liable for the content as presented nor does CWIA necessarily endorse the statements made herein.